

SECURE AND AGILE CONNECTED THINGS



D1.2 Toolset Framework

Copyright © 2018-2022, SCRATCh



| Work Package: | WP1 |
|----------------------|---------------------------------|
| Affected milestone: | MS1 |
| | |
| Partners involved: | Irdeto BV |
| | AnyWi BV |
| | Almende BV |
| | NVISIO BV |
| | Otaris GmbH |
| | consider it GmbH |
| | NXP Semiconductors Germany GmbH |
| | |
| Date: | 16/10/2020 |
| Deliverable version: | v1.91 |
| Author(s): | See below |
| Responsible Contact: | Till S. Witt |
| | NXP Semiconductors Germany GmbH |

Version history

| Date | Version | Author | Comment |
|------------|---------|------------------|--|
| 16/09/2020 | 1.8 | Franklin Selgert | Initial version, based on the presentation |
| 10/09/2020 | 1.0 | Werner Strydom | Toolset Framework v1.7 |
| | | Werner Strydom | Updated with current view of the Toolset |
| 16/10/2020 | 1.91 | Karsten Sohr | Framework. Added overview of tools under |
| | | Cédric Bassam | development. |
| | | | |
| | | | |
| | | | |
| | | | |



Table of contents

| 1 | Intr | roduction | 3 |
|---|------|--|------|
| | 1.1 | Purpose | 3 |
| | 1.2 | Scope | 3 |
| 2 | The | e SCRATCh Toolset Framework | 5 |
| | 2.1 | Purpose of the Toolset Framework | 5 |
| | 2.2 | Toolset & Best Practice Descriptions | 6 |
| | | [1.0] Test & Development Best Practices | 6 |
| | | [1.1] Requirements Management & Validation Tools | 6 |
| | | [2.1] Threat Modelling Tools | 7 |
| | | [2.2] SDK Blueprint | 7 |
| | | [3.1] Source Code Obfuscation Tools | 7 |
| | | [3.2] Code Analysis Tools | 8 |
| | | [3.3] Integrated Development Environment | 8 |
| | | [4.1] Binary Obfuscation Tools | 9 |
| | | [5.1] Verification Testing Tools | 9 |
| | | [5.2] Penetration Testing Tools | . 10 |
| | | [5.3] Unit Test Prioritization Tools | . 10 |
| | | [6.0] Release & Deployment Best Practices | . 10 |
| | | [6.1] Threat Checking Tools | . 10 |
| | | [6.2] Dataflow Protection Tools | .11 |
| | | [7.1] Identity & Security Provisioning Tools | .11 |
| | | [7.2] Secure Deployment Tools | .12 |
| | | [8.0] Operational Best Practices | . 12 |
| | | [8.1] Runtime Application Self Protection Tools | . 12 |
| | | [8.2] Deception Toolkits | .13 |
| | | [8.3] Secure Communications Tools | .13 |
| | | [8.4] Secure Storage Tools | .13 |
| | | [9.1] Threat Monitoring Tools | .14 |
| | | [9.2] Incident Reporting Tools | .14 |
| 3 | Тос | ols Developed by the SCRATCh Consortium Members | .14 |



1 Introduction

1.1 Purpose

This technical report captures the outcome of task 1.2 and is regularly updated with new findings as the SCRATCh project evolves. The goal of task 1.2 is to define a reference toolkit architecture that can be used to facilitate effective SecDevOps for IoT software development projects.

Task 1.2 takes the requirements identified in task 1.1 into consideration, with specific attention to requirements that are enabled by/have dependencies on security-by-design, secure development, continuous integration/continuous delivery, secure deployment, and secure operations.

This reference toolkit architecture then serves as input *in specific* to the work performed in work package 2 on interoperable tools, and *in general* to any IoT project that wishes to adopt or accelerate an agile Secure Development-Operations (SecDevOps) process.

This document is structured in two parts. The first provides an overview of the generic toolset framework defined in task 1.2 and contains a description of each identified tool. The second part provides more details on specific tools that are being developed by consortium partners in the context of the SCRATCh project, and which fit into this framework.

1.2 Scope

The goal of SecDevOps is to facilitate effective cross-functional collaboration between software development teams and IT operations teams, while maintaining a focus on cybersecurity. SecDevOps is often used in conjunction with *Agile* software development methodologies, from which the *Continuous Integration* and *Continuous Delivery* (CI/CD) concepts originate.

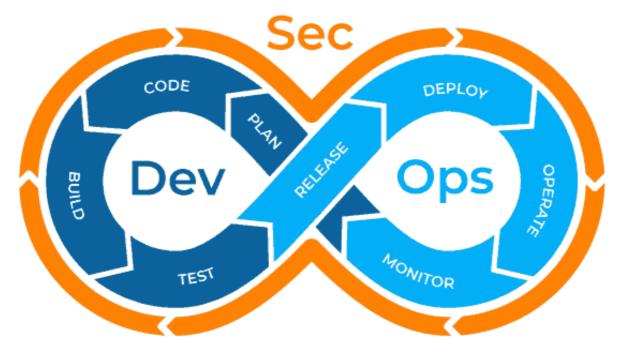


FIGURE 1: SECDEVOPS

The commonly agreed structure for a SecDevOps life cycle consists of 3 high-level disciplines that are broken down into 8 phases as illustrated in Figure 1 above. In order to allow the SCRATCh tool framework to specify a more comprehensive set of tools, it was decided to break the PLAN phase down into two phases (both of which contributes critical inputs to planning), namely REQUIREMENTS and DESIGN. The motivation for doing so is to allow the framework to highlight two related tool categories that are critically important to ensure E2E security within SecDevOps.



The SCRATCh toolset framework therefore considers the following SecDevOps phases:

- 1. **Requirements Phase** During this phase the user requirements are documented and analysed. Once the requirements are agreed, they are prioritised, and change management is enforced. This phase also enables requirements tracking through the rest of the SecDevOps phases.
- 2. **Design Phase** During this phase the requirements are transformed into complete and detailed system and test design specifications. The design is typically broken down to facilitate multiple releases (implementation plan, release plan, product roadmap).
- 3. **Code Phase** The design is realised during this phase through a process of software code development, and typically includes supporting mechanisms such as code reviews and developer-level unit test development.
- 4. **Build Phase** Once the agreed coding tasks for a given release have been completed, the code is committed to a code repository where it is eventually merged with a new shared codebase. All submitted code merges are reviewed and then an automated process is initiated to build a new software release and perform end-to-end, integration, and unit testing.
- 5. Test Phase Once a build is completed successfully it is automatically deployed to a staging environment for more comprehensive testing. This involves a series of manual and/or automated tests to validate the design and ultimately the requirements. The process may loop over the code-build-test phases until the agreed quality measures have been met. If more fundamental changes are required, the process may loop back to the design and even the requirements phase.
- 6. Release Phase Once the pre-defined quality criteria have been met, the build is considered ready for release. This phase may include various automated scans of the release artefacts to detect common vulnerabilities and exploits, and to ensure compliance with code re-use practices. The release is tagged for traceability, deployment packages are prepared, and the release is marked ready for deployment.
- Deploy Phase A completed release is deployed into the target production environment, ready for use. Deployment typically includes mechanisms to minimize system downtime and may also ensures that it is possible to roll back to a previous release in the event that the new release has critical defects.
- Operate Phase The new release is in use and performs the intended functions. The operations team ensures the availability and performance of the system through mechanisms such as redundancy, load balancing, and scaling. For critical systems, disaster recovery and business continuity plans are put in place and regularly tested.
- 9. **Monitor Phase** While the system is in operation, it also has to be monitored. As such, the last two phases of the cycle happen in parallel. During this phase data is collected about the performance and functionality of the system, which ultimately may be fed back to the start of the SecDevOps cycle.

A practically endless array of tools is used during the SecDevOps cycle to automate tasks and make life easier for those involved in the process (see figure 2). The tools generally include commercial tools,



open source tools, and proprietary developed tools. As a consequence, setting up a new end-to-end SecDevOps practice can be overwhelming, especially for smaller organisations.

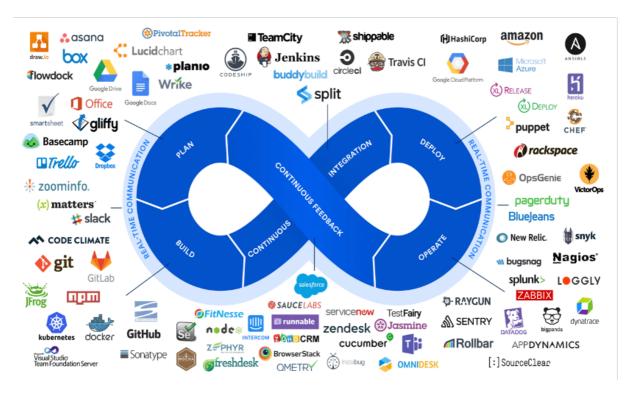


FIGURE 2: TYPICAL SECDEVOPS TOOLS

2 The SCRATCh Toolset Framework

2.1 Purpose of the Toolset Framework

It has become common practice within the traditional Information Technology (IT) domain to automatically update software (computer software applications, web applications, mobile apps) with high frequency to address defects and to add new features. This practice is also well accepted by the end users of these applications. In contrast, this is almost unheard of within the Operational Technology (OT) domain, where firmware and embedded applications for IoT devices may never be updated, or only updated through a convoluted manual process that is inaccessible to most end users.

The goal of the SCRATCh Toolset Framework is to make it easier for software development teams working on OT projects to adopt SecDevOps. The framework is broken down into the 9 phases of SecDevOps as described above and lists the tool categories and best practices that are relevant within each phase. Refer to figure 3 for a visual depiction of the framework.

The remainder of section 2 provides a detailed description of each tool category, along with some examples of commercial and open source tools that fit in this category.



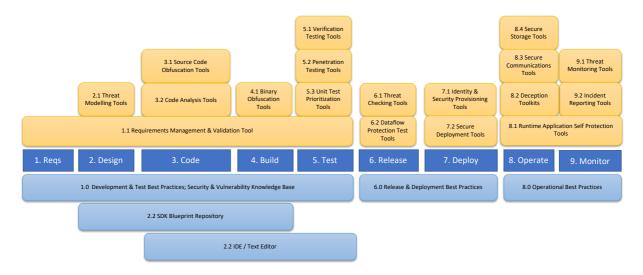


FIGURE 3: THE SCRATCH TOOLSET FRAMEWORK

2.2 Toolset & Best Practice Descriptions

| Tool Category | [1.0] Test & Development Best Practices |
|--------------------------|---|
| SecDevOps Phases | Requirements, Design, Code, Build, Test |
| Tool Examples | N/A |
| Tool Purpose | Provides essential advice and standards for SecDevOps. Includes major |
| | established standards. |
| Inputs Required | N/A |
| Actions Performed | N/A |
| Outputs Produced | N/A |
| Tool Interfaces | N/A |
| Standards | |
| Req. Mapping | |

| Tool Category | [1.1] Requirements Management & Validation Tools |
|-------------------|---|
| SecDevOps Phases | Requirements Design, Code, Test |
| Tool Examples | Jira (Atlassian), Jama Connect (Jama Software), Rational Doors (IBM), ReQtest |
| Tool Purpose | Provides full management of the lifecycle of requirements (also called epics, |
| | user stories, or features), including definition, modelling of dependencies, visualisation, status tracking during design, coding, & testing, and more. |
| Inputs Required | User inputs related to requirements |
| Actions Performed | Evolution of definition of requirements and tracking of various statuses associated with requirements |
| Outputs Produced | Unambiguous requirements; reports detailing requirements coverage during design, coding, and testing |
| Tool Interfaces | These tools may have interfaces with the development tools, test subsystem, and documentation tools. |
| Standards | ANSI/IEEE Guide to Software Requirements STD 830-1984 |
| Req. Mapping | |



| Tool Category | [2.1] Threat Modelling Tools |
|-------------------|--|
| SecDevOps Phases | Design |
| Tool Examples | Microsoft Threat Modelling Tool, OWASP Threat Dragon, IriusRisk Threat Modelling Tool, ArchSec (<u>https://archsec.informatik.uni-bremen.de</u>) |
| Tool Purpose | Threat Modelling (STRIDE) or Architectural Risk Analysis (e.g., as defined by McGraw, https://searchsecurity.techtarget.com/opinion/McGraw-Software- insecurity-and-scaling-architecture-risk-analysis) is an important activity within a Security Development Lifecycle (SDL). Architectural Risk Analysis/Threat Modelling is carried out within the software design phase and attempts to systematically identify architectural security defects. The derived threats are ranked according to their risks in order to later define adequate mitigations. Approaches to risk management include Microsoft DREAD, FAIR, Bug Bars or specific methodologies as defined, for example, by SAP SE. |
| Inputs Required | Architectural diagrams of the software; high-level security and privacy requirements |
| Actions Performed | Manual security analysis of the software architecture, threat/risk elicitation and ranking |
| Outputs Produced | A list with architectural risks and possible mitigations (design-level security requirements) |
| Tool Interfaces | Results of Threat Modelling can be used as input for dynamic testing (more focused dynamic tests); MS Threat Modelling Tool interfaces with issue trackers |
| Standards | Common Weakness Enumeration (CWE), ISO Standard 25000, ISO/IEC 25010 |
| Req. Mapping | |

| Tool Category | [2.2] SDK Blueprint |
|--------------------------|---|
| SecDevOps Phases | Design, Code, Build |
| Tool Examples | SDKs (usually vendor and solution specific) such as NXP MCUXpresso SDK |
| | Builder |
| Tool Purpose | The blueprint of the SDK makes it possible to replicate the SCRATCh |
| | SecDevOps environment with the vendor specific tools and (if possible) |
| | provide a vendor agnostic solution to incorporate the SCRATCh SecDevOps |
| | approach. |
| Inputs Required | SCRATCh SecDevOps processes and HW/SW selection |
| Actions Performed | Preparation of SDK to meet the process requirements and get a quick start |
| | from requirements through to testing. |
| Outputs Produced | A testable application either in a simulator or on hardware |
| Tool Interfaces | Interfaces to process and hardware components |
| Standards | |
| Req. Mapping | |

| Tool Category | [3.1] Source Code Obfuscation Tools |
|------------------|--|
| SecDevOps Phases | Code |
| Tool Examples | Cloakware Software Protection (Irdeto), Trusted Software (Irdeto), |
| | Jscrambler (Jscrambler), SmartAssembly (Redgate) |



| Tool Purpose | Provides protection against reverse engineering, tampering, and IP theft of software by modifying the source code (or an intermediate representation thereof) using techniques such as branch protection, control flow flattening, data transformations, variable obfuscation, constant and symbol hiding, function transformations, security in-lining, and white box cryptography. The resulting software, once compiled, is typically hardened against static and dynamic (run-time) analysis. This tool is used as an alternative to 4.1 Binary Protection Tool. |
|-------------------------|---|
| Inputs Required | Source code or intermediate representation of source code, obfuscation |
| | settings/parameters |
| Actions Performed | Obfuscate code and data, inject white box crypto |
| Outputs Produced | Hardened source code and transformed data, ready for compilation |
| Tool Interfaces | No hard interfaces; tool is inserted into the build pipeline as an extra step |
| Standards | ETSI TS 103 718 - External encodings for Advanced Encryption Standard |
| Req. Mapping | |

| Tool Category | [3.2] Code Analysis Tools |
|--------------------------|--|
| SecDevOps Phases | Code |
| Tool Examples | Fortify Static Code Analysis Tool (Micro Focus), Checkmarx Static Application Security Testing (Checkmarx), Static Analysis Tool (Veracode), Coverity Static Analysis (Synopsis), AppScan (IBM), SonarQube, Clang Static Analyzer (freely available), TiCS |
| Tool Purpose | Code analysis tools analyse source code with the help of advanced compiler- construction techniques (e.g., data and control flow analysis) to detect potential low-level security bugs. Typical bugs include buffer/heap/integer overflows, code injection vulnerabilities (e.g., SQL injection, Cross-Site Scripting), cryptographic misuse, simple race conditions. Typically provides TQI, based on consolidation of various software quality metrics like test coverage, abstract interpretation, cyclomatic complexity, compiler warnings etc. |
| Inputs Required | Source code of the software to be analysed; rules to be checked against the source code (ruleset) |
| Actions Performed | Automated static analysis of the source code against defined security rules |
| Outputs Produced | A list with all potential findings (low-level bugs), often a classification as to the severity of the finding |
| Tool Interfaces | Integration with an IDE sometimes possible, in some cases online service allowing one to upload the source code |
| Standards | OWASP Top 10, SEI CERT coding guidelines, Common Weakness Enumeration (CWE), ISO Standard 25000, ISO/IEC 25010. |
| Req. Mapping | |

| Tool Category | [3.3] Integrated Development Environment |
|------------------|--|
| SecDevOps Phases | Code |
| Tool Examples | Visual Studio, IntelliJ IDEA, PyCharm, PhpStorm, Eclipse, WebStorm, Xcode, |
| | Syncfusion, NetBeans, Arduino IDE |
| Tool Purpose | Aid in the construction, formatting and maintenance of large amounts of code |
| | within a project. Enable automatic detection of bad coding practices. |
| Inputs Required | Code |



| Actions Performed | Auto-completion; detection of errors and weaknesses; simplification and |
|-------------------------|---|
| | automation of various coding activities |
| Outputs Produced | Formatted code |
| Tool Interfaces | Coding language formats; user preferences |
| Standards | |
| Req. Mapping | |

| Tool Category | [4.1] Binary Obfuscation Tools |
|--------------------------|---|
| SecDevOps Phases | Build |
| Tool Examples | Application Protection [™] (Arxan), Code Protection [™] (WhiteCryption), Denuvo Anti-Tamper (Irdeto) |
| Tool Purpose | Provides protection against reverse engineering, tampering, and IP theft of software by modifying the binary code using techniques such as branch protection, control flow flattening, data transformations, variable obfuscation, constant and symbol hiding, function transformations, and white box cryptography. The resulting binary is typically hardened against static and dynamic (run-time) analysis. This tool is used as an alternative to 3.1 Source Code Protection Tool. |
| Inputs Required | Binary code, obfuscation settings/parameters |
| Actions Performed | Obfuscate binary and data, inject white box crypto |
| Outputs Produced | Hardened binary code and transformed data |
| Tool Interfaces | No hard interfaces; tool can be inserted into the build pipeline as an extra step |
| Standards | ETSI TS 103 718 - External encodings for Advanced Encryption Standard |
| Req. Mapping | |

| Tool Category | [5.1] Verification Testing Tools |
|-------------------------|--|
| SecDevOps Phases | Test |
| Tool Examples | IoT security verification standard (NVISO), IoT testing guide (NVISO), Tools to |
| | test/read out the configuration of an IoT application (NVISO) |
| Tool Purpose | Assist security testers in their security testing activities |
| Inputs Required | An IoT application (code build) together with the physical embedded device. Security assessments can be either: |
| | White box: the security tester is provided with all of the required |
| | information to perform the test. For example, accounts, source code, |
| | architecture design. |
| | Black box: the security tester is provided only with the physical embedded |
| | device running the application. |
| Actions Performed | Tools are used by the security tester to verify security requirements |
| Outputs Produced | Pass/Fail |
| Tool Interfaces | Not relevant to the security verification standard or testing guide. The tools |
| | however, will interface with the IoT application through a certain interface |
| | (can really be anything depending on the application) |
| Standards | Security verification standard will be based on the common ground found |
| | between many existing IoT security requirement standards. For example, |
| | through teaming up with OWASP IoT. |
| Req. Mapping | |



| Tool Category | [5.2] Penetration Testing Tools |
|--------------------------|--|
| SecDevOps Phases | Test |
| Tool Examples | - Tools that allow to intercept/alter communication of IoT specific communication protocols. |
| | Tools that allow the extraction of certain configuration properties of certain embedded platforms Tools that can interface with certain chips |
| Tool Purpose | Tools will allow a security testers to gain access to the required input required to use the verification testing tools as defined in 5.1 |
| Inputs Required | Embedded application and physical device |
| Actions Performed | Depends on tool |
| Outputs Produced | Access to required input for 5.1 |
| Tool Interfaces | N/A |
| Standards | N/A |
| Req. Mapping | |

| Tool Category | [5.3] Unit Test Prioritization Tools |
|--------------------------|---|
| SecDevOps Phases | Test |
| Tool Examples | TSelect, XRay, Jnan |
| Tool Purpose | Create a market ready test case selection and prioritization tool, which can |
| | be delivered as a library, independent tool or a plug-in, to optimize testing |
| | of embedded systems in a continuous integration environment. |
| Inputs Required | Test Suite, Historic data, Requirements, Code Changes (e.g., .xml, .json) |
| Actions Performed | Test case prioritization according to input data. |
| Outputs Produced | Prioritized test cases |
| Tool Interfaces | No hard interfaces. The tool can be inserted as a library, an independent |
| | tool or a plug-in in the testing phase of the development cycle. |
| Standards | N/A |
| Req. Mapping | |

| Tool Category | [6.0] Release & Deployment Best Practices |
|--------------------------|---|
| SecDevOps Phases | Release, Deployment |
| Tool Examples | |
| Tool Purpose | Provides essential advice and standards for secure DevOps. Includes major |
| | established standards |
| Inputs Required | None |
| Actions Performed | Searching and filtering |
| Outputs Produced | Important requirements and guidelines for a development process. |
| Tool Interfaces | N/A |
| Standards | |
| Req. Mapping | |

| Tool Category | [6.1] Threat Checking Tools |
|------------------|--|
| SecDevOps Phases | Release |
| Tool Examples | Xray (JFrog), OWASP Dependency-Check (OWASP), CVE-check-tool |
| | (Clearlinux) |
| Tool Purpose | Threat checking tools generally operate on the release artefact repository |
| | and perform a composition analysis of the components that make up the |



| | release of a software application or system. The purpose of this is to identify publicly disclosed vulnerabilities contained within these components. |
|-------------------|---|
| Inputs Required | Release artefacts, publicly known vulnerabilities (CVE database) |
| Actions Performed | Analysis of composition of the release |
| Outputs Produced | Notifications of detected common vulnerabilities |
| Tool Interfaces | N/A |
| Standards | |
| Req. Mapping | |

| Tool Category | [6.2] Dataflow Protection Tools |
|-------------------------|--|
| SecDevOps Phases | Release |
| Tool Examples | Wireshark, mitmproxy, OTALYZER (extension based on Wireshark and mitmproxy output) |
| Tool Purpose | Automatically analyse traffic data (e.g., in pcap format) with respect to dataflows that violate privacy and security requirements (pcap input) with the help of a keyword search |
| Inputs Required | Key word list (e.g., add blocking lists/host files), pcap files, mitmproxy files |
| Actions Performed | Automatically analyse pcap or mitmproxy files regarding key words to identify privacy violations (e.g., tracking), performing IP address lookups and reverse DNS to identify servers |
| Outputs Produced | List of findings |
| Tool Interfaces | pcap, mitmproxy files (traffic captures) |
| Standards | Pcap format |
| Req. Mapping | |

| Tool Category | [7.1] Identity & Security Provisioning Tools |
|-------------------------|--|
| SecDevOps Phases | Deploy |
| Tool Examples | Trust Provisioning Services (NXP), Keys & Credentials Service (Irdeto) |
| Tool Purpose | Generates and assigns identities and associated security assets to IoT devices in a secure manner. This may include assets such is unique identifiers, X.509 certificates, symmetric keys, passwords, and associated metadata that is required for securely managing a device throughout its entire lifecycle. |
| | The generation of security sensitive items is done in a trusted environment, typically using a hardware security module (HSM). The provisioning of these data can be done into silicon chips during a so-called personalisation process, in a manufacturing facility where the device is assembled, or online when the device is first connected to a network. |
| Inputs Required | Number of identities to generate, optionally with unique identifiers |
| Actions Performed | Secure generation of certificates, keys, passwords, etc and association of these assets with unique identities. Provisioning of these identities into chips or devices. |
| Outputs Produced | Certificates, keys, passwords, etc |
| Tool Interfaces | Configuration (types of assets required), number of identities required, optionally unique identifiers |
| Standards | |
| Req. Mapping | |



| Tool Category | [7.2] Secure Deployment Tools |
|-------------------------|--|
| SecDevOps Phases | Deploy |
| Tool Examples | Crownstone Update Framework (Almende) |
| Tool Purpose | Facilitate secure firmware updates for networks of IoT devices. Users are able to deliver new firmware to devices for which they are authorised, without risk of "bricking" i.e. getting the device stuck with incomplete code, and without risk of outsider tampering. |
| Inputs Required | Function calls & firmware payload |
| Actions Performed | Secure transfer and install of firmware payload |
| Outputs Produced | None |
| Tool Interfaces | Direct interfacing with firmware code; format and size requirements for payload |
| Standards | |
| Req. Mapping | |

| Tool Category | [8.0] Operational Best Practices |
|-------------------|---|
| SecDevOps Phases | Operate, Monitor |
| Tool Examples | |
| Tool Purpose | Provides essential advice and standards for secure DevOps. Includes major |
| | established standards. |
| Inputs Required | None |
| Actions Performed | |
| Outputs Produced | Important requirements and guidelines for a development process. |
| Tool Interfaces | Only human interfacing |
| Standards | |
| Req. Mapping | |

| Tool Category | [8.1] Runtime Application Self Protection Tools |
|-------------------|---|
| SecDevOps Phases | Code, Build, Operate, Monitor |
| Tool Examples | Rackspace, Travis CI, Puppet, Chef |
| Tool Purpose | Detects and prevents attacks on applications in real time by analysing both the behaviour of the applications and the context of that behaviour. RASP allows attacks to be identified and mitigated without human intervention. RASP is integrated into the server-side application and typically leaves the client-side application untouched. RASP systems can usually be configured to run in diagnostic mode (for monitoring) or protection mode (for enforcement). |
| Inputs Required | Server-side code, and binaries at link time (Code, Build) Running system (Operate, Monitor) |
| Actions Performed | Insert protection and monitoring features in runtime binary (Code, Build) Provides threat monitoring information (Monitor) Prevents attacks on running systems (Operate) |
| Outputs Produced | Application with runtime protection System with embedded monitoring capability (able to produce relevant telemetry) and the ability to prevent certain types of attacks |
| Tool Interfaces | No hard interfaces; tool can be inserted into the build pipeline as an extra step |
| Standards | |
| Req. Mapping | |



| Tool Category | [8.2] Deception Toolkits |
|-------------------------|--|
| SecDevOps Phases | OSfuscate |
| Tool Examples | The purpose of this tool is to impede the reconnaissance phase of an attacker. According to the Lockheed Martin Cyber Kill Chain, this phase is the first in a series of hostile activities. A directed manipulation of the hostile reconnaissance output therefore affects the entire process of hostile activity. Ideally, deception allows immediate impact on the prevention of an attack. |
| Tool Purpose | |
| Inputs Required | |
| Actions Performed | |
| Outputs Produced | |
| Tool Interfaces | |
| Standards | |
| Req. Mapping | |

| Tool Category | [8.3] Secure Communications Tools |
|--------------------------|--|
| SecDevOps Phases | Operate |
| Tool Examples | Any VPN Client |
| Tool Purpose | An easily introduced layer of security that makes sure all public network |
| | traffic is protected. |
| Inputs Required | (Unprotected) network traffic. |
| Actions Performed | Depends on the tool, e.g. end-to-end encryption |
| Outputs Produced | Protected network traffic. |
| Tool Interfaces | No hard interfaces; tool can be inserted into the build pipeline as an extra |
| | step |
| Standards | |
| Req. Mapping | |

| Tool Category | [8.4] Secure Storage Tools |
|--------------------------|--|
| SecDevOps Phases | Operate |
| Tool Examples | Various software toolkits that allow for data to be stored in encrypted form |
| | Secured storage facilitated by hardware |
| Tool Purpose | Ensure that security related data (e.g. keys, passwords) and privacy sensitive |
| | data is stored in a manner that will protect it. |
| Inputs Required | Either protected or unprotected data, depending on operation |
| Actions Performed | Encryption / Decryption operations |
| Outputs Produced | Either unprotected or protected data, depending on operation |
| Tool Interfaces | |
| Standards | |
| Req. Mapping | |



| Tool Category | [9.1] Threat Monitoring Tools |
|--------------------------|---|
| SecDevOps Phases | Monitoring |
| Tool Examples | Darktrace, FireEye (Cisco), Vectra AI (Vectra), QRadar (IBM) |
| Tool Purpose | Threat monitoring tools typically monitor network traffic between endpoints on an IT or OT network in order to detect cyber-threats and latent vulnerabilities. These systems are configured to understand - or in some cases use AI to learn - what 'normal' behaviour is, and then flag any deviations from this norm (anomalies). This can generally identify a wide range of threats, from malware to network intrusion. |
| Inputs Required | Network traffic, configured or learned understanding of 'normal' behaviour |
| Actions Performed | Analysis of the network traffic and flows |
| Outputs Produced | Notifications of detected anomalies |
| Tool Interfaces | Network interface |
| Standards | |
| Req. Mapping | |

| Tool Category | [9.2] Incident Reporting Tools |
|--------------------------|---|
| SecDevOps Phases | Monitoring |
| Tool Examples | Nagios, Veeam, datadog, solarwinds, Famatech Advanced IP Scanner, Icinga, |
| | LibreNMS, Wireshark, Zabbix, Graylog |
| Tool Purpose | Monitoring IoT infrastructure components |
| Inputs Required | Network traffic, Log files, System events, rules |
| Actions Performed | Depends on the rules and tool used |
| Outputs Produced | Messages/visualization of harmful events, blocking of certain devices |
| Tool Interfaces | Tool dependent |
| Standards | |
| Req. Mapping | |

3 Tools Developed by the SCRATCh Consortium Members

To facilitate agile SecDevOps for IoT system, the partners within the SCRATCh consortium will use a combination of open source tools, existing commercial-off-the-shelf tools, and finally, tools developed within the context of this project.

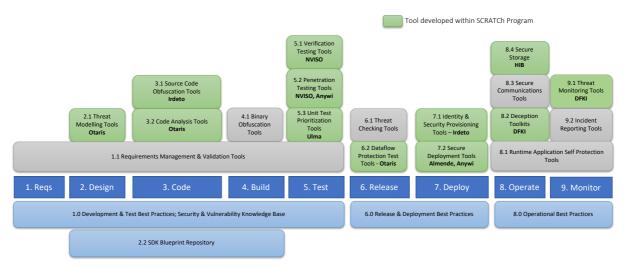






Figure 4 above represents the categories in which SCRATCh partners are current (or plan to) develop tools that fit within the Toolset Framework. More details on these tools are provided in the deliverables associated with Work Package 2 Interoperable Tools.

Additionally, most of these tools will be integrated into the generic demonstrator, or one of the use case specific demonstrators as part of Work Package 4.